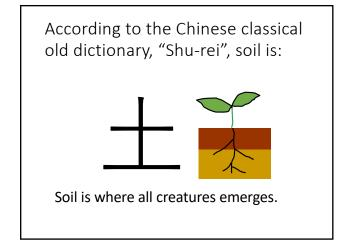
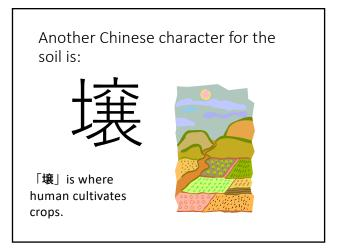
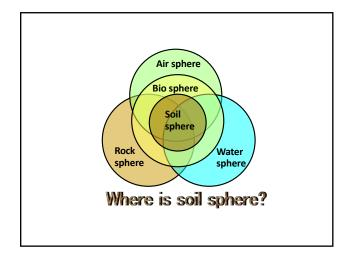


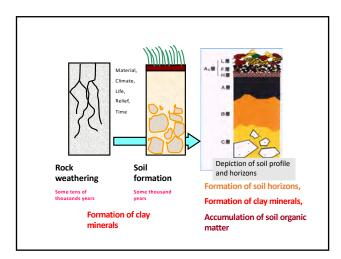


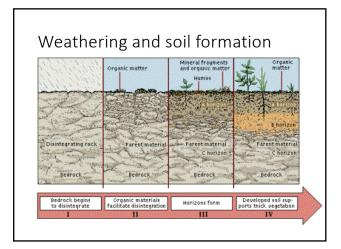
Soil is not merely the powder of rocks. Is it because there is no air or water in the moon ? Soil is not only the mixture of rock, water and air. Soil always exits with life.














#### Various ways of soil formation:

- Rock weathering.
- Deposit of mud and soil transported by river.
- Accumulation of volcanic ash and pumice.
- Formation of new land by regression of the sea.
- Formation of peat land by the accumulation of aquatic plant debris.

#### What is soil (1)?

- Soil is a natural product.
- On the surface of earth, minerals, water, air and living things interact physically, chemically, and biologically, reflecting the environments of the site, it is how the soil is developed.
- Soil is one of the bases for the activities all lives on the terrestrial earth.

# Soil is a product of natural environment.

- Geology
- Relief
- Quantity and quality of water
- Climate and meteorological conditions
- Vegetation
- Soil microbes, soil animals, hetero-trophic biota
- Time

#### Definition (interim) of soil by the Japanese Society of Soil Science and Plant Nutrition

- Soil exists on the terrestrial surface of earth or under the shallow water.
- It is naturally composed of organic and inorganic materials, under the interaction of rock weathering, transportation and accumulation by water and wind, as well as living things.
- They support the lives of plants and animals, have functions of holding and recycling materials, and change themselves influenced by the surrounding environments.

### What is soil (2)?

- Soil is an artificial product. It is one of the basis for agriculture.
- Human can work on the soil, and change the properties of soil so that he can get the desired products from the soil.

#### For human beings, soil is also an artificial product.

- Depending on how mankind treat it, soil may deteriorate.
- The reasons for it are the bias in the purpose of mankind and the absence of long perspective on the future.
- Humankind can not create soil. He can just modify it.

# Soil is controlled by the man-made environment.

Development of agricultural land, irrigation and drainage.Cultivation of crops.

- Plowing (man power, animal power, machine power)
- Organic matter application
- Fertilizer application
- Weed and pest management
- Soil pollution (fertilizer, pesticide, radioacitivity)

• Ranking of agriculture in the policy and in the society.

#### Soils are diverse.

• Soils are different allover in the world.

They reflect different climates, vegetation, and human activities.

Ferralso

Malaysia



Chernozem

Germany





#### Soil changes with time.

- Accumulation of new parent materials (volcanic ash, aeolian dust, Tsunami deposit, flooding of rivers, peat land)
- Growth of vegetation and progress of weathering.
- Loss of soils by erosion.
- Climate change (affects to the kinds of vegetation and the rate of weathering.)
- Change in terrestrial land due to progression and regression of ocean.
- Soil profile preserves the history of land.

#### Soil is extremely vulnerable.

- Thickness of the soils in the world in average is only 18 cm.
- As the radius of the earth is 6371 km, thickness of the soil is 0.000000283 times of it.
- If the earth is compared to a ball with 1 m radius, thickness of the soil is only 0.0283  $\mu m.$
- Some thousands of years were necessary to develop such thin soil.
- Recovery is very difficult if the soil is once lost.

#### Functions of soil (FAO)

• Soils deliver ecosystem services that enable life on Earth.

### Soil functions (1)

- Provision of food, fiber and fuel.
- Carbon sequestration (stabilization.
- Water purification and soil contaminant reduction.
- Climate regulation.
- Nutrient cycling.
- Habitat for organisms.

#### Soil functions (2)

- Flood regulation.
- Source of pharmaceuticals and genetic resources.
- Foundation for human infrastructure.
- Provision of construction materials.
- Cultural heritage.

#### Soil functions (3)

- Supply nutrients to plants, animals and human.
- Place where plant root elongate.
- Decomposition of organic matter (Completion of cycling).
- Keep moisture.
- Adsorption of harmful substances.
- Amenity (good feeling in human life).
- Burial and preservation of natural and archaeological record.

## Making light of soil

- Soil is taught little in the compulsory education in Japan.
- Soil education is not described in the governmental guideline for elementary and middle school education.
- Soil education is entrusted to each teacher. However, without guideline it is difficult. Time is also not inadequate in the curriculum.

### Why?

- Though soil is universal, it differs in every place.
- Soil is composed of various elemental factors.
- Soil is so complicated that it is difficult to design uniform education methods or investigation method.
- Functions of soils are considered to be replaceable by other measures.

# Significance of the specimen of soil profile


- Diversity of soil can be shown.
- Situation below the ground can be visualized, and the history of the soil development can be shown.
- Natural calamities and human activities in the past are recorded in the soil profile.
- A good measure for soil education.






























Tsutsuki laboratory before retirement at Obihiro University of Agriculture and Veterinary Medicine









## Briefing on the specimens of soil profiles

- Specimens hung on the wall of corridor were made by lack film method from the soils in Obihiro University of Agriculture and Veterinary Medicine.
- These 1 m thick soil layers have been accumulated in the past ca. 20,000 years.
- At the bottom of soil profiles, there is a gravel layer transported by the river flow.
- It is overlain by various volcanic ash layers and loess layers transported from continents.
- The top 30 40 cm part is the soil plowed for agriculture by human.

# Briefing on the specimens of soil profiles (continued).

- There is a word, "Soil is living".
- Soil is the source of all the lives including plants and animals. Even in a clod of soil, countless (billions) numbers of microbes are living.
- Soil itself was born from rocks and then developed to fertile soil breeding the lives.
- With time, with the change in climates, and if human treat it too harshly, it will die like a desert soil.
- Such cases can be seen in various places in the world.
- We should wish that it will not occur in our place.

















#### Method of Soil Monolith Preparation

As actually carried out by K. Tsutsuki in OUAVM.



# Preparation of soil profile, observation and description.





Used materials: Tomac NS-10, mesh cloth, brush, disposable plastic beaker, disposable rubber globe, face mask, purchased from Sankou Company, Japan.



Applying NS-10 resin, and pasting the mesh cloth.



Pealing off the soil specimen, drying, and removing the extra soil.



Surface treatment with water soluble transparent varnish.



Other material such as diluted "Bond" glue or "Paraloid" can be used for the surface treatment. However, I prefer the water soluble transparent varnish from "Washin paint" company.






Applying "Bond" glue on the plywood and pasting the soil monolith specimen.








Plywood and frames were fixed with wood screws.




















Completed mini soil monolith in 2018



Lack film method for soil monolith preparation as carried out by K. Tsutsuki

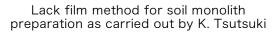
1) Dig soil pit of width 1 m, depth1-1.5 m, length 2 m with steps. Surface of soil profile is made flat.

2) Tomac NS-10 is applied on the surface of profile using a brush.

3) Meshed cloth is attached on the surface and fixed with bamboo sticks. Tomac NS-10 is applied further on the cloth.

4) Leave the soil profile for more than one day.
5) Hardened thin film specimen of the soil profile is pealed off from the soil pit using knife, spade and scissors.
c) Transport the the thin film to go a place.

6) Transport the thin film to safe place suitable for further works.



7) Extra soil and stones are removed by brush. It can also be done washing with water without problem.8) Water soluble transparent varnish is diluted two times. with the special solvent and applied on the soil surface with a brush.

a brush. 9) Repeat the varnish treatment confirming all surface has been treated.

10) Dry the varnish by leaving the specimen for one night. 11) Plywood board is cut into the size of width 45cm and length 180 cm.

12) Wood frames are made by cutting the lumbers with width 3 cm, thickness 5 mm, and length 180 cm.
13) Both sides and base of the soil monolith are cut in size to fix it on the plwwood with frames. Width of the specimen will be 38 - 39 cm considering the width of the frame.

## Lack film method for soil monolith preparation as carried out by K. Tsutsuki

14) Plywood is cut to the size of +8 cm longer than the length of the soil monolith.

15) "Bond CH-18" is applied on the plywood.

16) Lumbers for frames are attached on the peripherals of the plywood. Then the soil monolith is placed within the space surrounded by the frames.

17) Many rag cloths are placed on the soil monolith. Another plywood is placed on them, and heavy things such as buckets filled with water are placed on the plywood to help fix the soil monolith.

18) Frames and plywood are fixed with double clips.

19) Leave 3 days until the glue is dried.

20) Frames and plywood are fixed with wood screws from the back side.

21) After completed, it is displayed in a proper place.

#### **Reference** literatures

- Walter Hähnel, Hamburg. Die Lackfilmmethode zur Konservierung geologisher Objekte. Der Präparator -Zeitschrift für Museumstechnik. 7(4), (1961)
- ・浜崎忠雄・三土正則 土壌モノリスの作製法 農 技研資B 18, 1-27 (1983)
- 浜崎忠雄・三土正則・小原洋・中井信、土壌モノ リスの作製法改訂版(2002), <u>http://www.naro.affrc.go.jp/archive/niaes/inv</u> entory/soil/Document/method.pdf
- ・三恒商事、遺跡断面等の剥ぎ取り転写セット 説 明書

#### My internet home page

- Powerpoint of this lecture is uploaded in the form of pdf file on my home page. http://timetraveler.html.xdomain.jp/lecfile.html
- Briefing of soil monolith specimens.
- <u>http://timetraveler.html.xdomain.jp/special.html</u> <u>#special65</u>
- Display of soil monolith
- <u>http://timetraveler.html.xdomain.jp/special.html</u> <u>#special53</u>